

<u>Interior Shutters</u> <u>Brochure & Pricing</u>




Real Wood Shutters make all the difference...

Quality Interior Wood Shutters Traditional Bifold Louvers Plantation Louvers Colonial Raised Panels

15 Orchard Park Madison, CT (203) 245-2608 www.shuttercraft.com





MLIP - PLANTATIONS (pair pre-primed)

	Width ▶	11"-14"	>14"-18"	>18"-22"	>22"-26"	>26"-30"
Height	Up to 32"	\$187	\$240	\$296	\$351	\$408
	>32"- 44"	\$244	\$311	\$383	\$453	\$525
	>44"- 56"	\$301	\$383	\$470	\$555	\$642
	>56"- 68"	\$358	\$454	\$557	\$656	\$760
	>68"- 80"	\$415	\$525	\$644	\$758	\$877
	>80"- 92"	\$494	\$625	\$765	\$901	\$1,041
	>92"- 104"	\$554	\$700	\$856	\$1,007	\$1,164

ORDER ANY SIZE TO THE 1/16" - PRICED PER PAIR

ABOVE PRICING INCLUDES VACUUM PRE-SANDED PRIME COAT

Basswood and poplar woods and mortise & tenon construction give these beautiful paint grade shutters strength and stability. Order with or without a horizontal center cross rail. Adding a cross rail adds rigidity in larger sizes and allows upper and lower louvers to operate separately (for light and privacy). Add 10% for stain grade basswood. Call for quote using red oak or mahogany.

Plantation Specs

Side Stiles: 1 1/16" x 2" wide
Top Rail: 4 1/2" wide (or less)
Center Rail: 3" wide
Bottom Rail: 4 1/2" wide (or less)
Louver Thickness: 3/8"
Decorative Inner Stile Bead

Custom Options

Extra Rail (3 equal sections) - \$44 pair
Rabbet & Bead for Overlap - \$55 pair
1/4 Arch / Small Curve Radius - \$300 pair
Custom Wide Side Stiles - \$66 pair
Custom Rail Size - \$66 per pair
Hidden Side Mount Tilts - \$94 Per Pair

Interior Non-Mortise Hinge Sets



RPI - RAISED PANELS (pair)

	Width ▶	11"-14"	>14"-18"	>18"-22"	>22"-26"	>26"-30"
นยเย็มเ	Up to 36"	\$266	\$349	\$433	\$500	\$572
	>36"- 42"	\$293	\$382	\$472	\$546	\$625
	>42"- 48"	\$321	\$416	\$512	\$591	\$677
	>48"- 54"	\$355	\$453	\$556	\$643	\$736
	>54"- 60"	\$392	\$500	\$614	\$709	\$811
=	>60"- 66"	\$428	\$547	\$671	\$775	\$887
	>66"- 72"	\$465	\$593	\$728	\$841	\$963
	>72"- 78"	\$501	\$640	\$785	\$907	\$1,038
	>78"- 84"	\$538	\$686	\$842	\$973	\$1,114

ORDER ANY SIZE TO THE 1/16" - PRICED PER PAIR

Panels are mortise & tenon construction, made in basswood, for strength and stability. Prices are unfinished paint grade. Available with or without a horizontal cross rail. Cross rails add rigidity in larger sizes. Add 10% for stain grade basswood. Call for quote using red oak or mahogany.

Raised Panel Specs

Side Stiles: 1 1/16" x 1 3/4" wide Top Rail: 4" wide Center Rail: 3" wide Bottom Rail: 4" wide Panels Raised On Both Sides Decorative Inner Stile Bead

Custom Options

Extra Rail (3 equal sections) - \$44 pair Rabbet & Bead for Overlap - \$55 pair 1/4 Arch / Small Curve Radius - \$190 pair Custom Wide Side Stiles - \$66 pair Custom Rail Size - \$66 per pair Priming & Painting options on page 6

Interior Non-Mortise Hinge Sets



INT-DE-FLE
European Flat Edge
2 1/4" Louvers

TRADITIONAL or EUROPEAN FLAT EDGE
PREMIUM DESIGN FIXED LOUVERS (pair)

TREMION DESIGN FIXED LOOVERS (pair)										
Width ▶	13"-14"	>14"-18"	>18"-22"	>22"-26"	>26"-30"					
Up to 36"	\$429	\$476	\$589	\$702	\$817					
>36"-42"	\$488	\$539	\$665	\$790	\$918					
>42"- 48"	\$547	\$601	\$740	\$878	\$1,019					
>48"- 54"	\$606	\$664	\$816	\$967	\$1,120					
>54"-60"	\$665	\$727	\$892	\$1,055	\$1,221					
>60"-66"	\$724	\$790	\$967	\$1,143	\$1,322					
>66"-72"	\$783	\$853	\$1,043	\$1,232	\$1,423					
>72"- 78"	\$842	\$916	\$1,119	\$1,320	\$1,524					
>78"- 84"	\$901	\$979	\$1,194	\$1,408	\$1,625					

ORDER ANY SIZE TO THE 1/16" - PRICED PER PAIR

These hefty interior fixed louvers are used as doors on pantries, closets, cabinets, shelving, and more. Flush sanded mortise & tenon construction allows for surface trim options. Prices are unfinished paint grade. Add 10% for stain grade basswood. Call for quote using red oak or mahogany.



INT-DE-FL
Traditional
1 7/8" Louvers



INT-DE-FL
Traditional
2 1/2" Louvers

INT-DE-FL Traditional 3 1/2" Louvers


Fixed Louver Specs

Side Stiles: 13/8" x 23/4" wide
Top Rail: 23/4" wide
Center Rail: 23/4" wide
Bottom Rail: 33/4" wide
European Flat Louvers - 13/4", 21/4", 31/4"
Traditional Louvers - 17/8", 21/2", 31/2"

Custom Options

Extra Rail (3 equal sections) - \$44 pair
Rabbet & Bead for Overlap - \$55 pair
1/4 Arch / Small Curve Radius - \$190 pair
Custom Wide Side Stiles - \$66 pair
Custom Rail Size - \$66 per pair
Surface Molding - \$85 per pair
Priming & Painting options on page 6

Interior Non-Mortise Hinge Sets



INT-DE-FP Flat Panel

Raised & Flat Panel Panel Specs

Side Stiles: 13/8" x 23/4" wide

Top Rail: 23/4" wide

Center Rail: 23/4" wide

Bottom Rail: 33/4" wide

Double Sided Raised - 3/4" Thick

Double Flat Panels - 1/2" Thick

Raised/Flat Panel - 5/8" Thick

PREMIUM DESIGN RAISED PANELS (pair)

	TREMION PERION										
	Width ▶	13"-14"	>14"-18"	>18"-22"	>22"-26"	>26"-30"					
26	Up to 36"	\$459	\$508	\$629	\$750	\$872					
	>36"-42"	\$522	\$575	\$710	\$844	\$980					
	>42"- 48"	\$584	\$642	\$791	\$938	\$1,088					
	>48"- 54"	\$647	\$714	\$878	\$1,040	\$1,196					
	>54"- 60"	\$715	\$789	\$967	\$1,140	\$1,312					
	>60"-66"	\$783	\$865	\$1,059	\$1,252	\$1,434					
	>66"-72"	\$857	\$943	\$1,153	\$1,361	\$1,558					
	>72"- 78"	\$930	\$1,022	\$1,248	\$1,472	\$1,684					
	>78"- 84"	\$1,005	\$1,102	\$1,344	\$1,585	\$1,812					

ORDER ANY SIZE TO THE 1/16" - PRICED PER PAIR

These hefty interior raised panels are used as doors on pantries, closets, cabinets, shelving, and more. Flush sanded mortise & tenon construction allows for inset or surface trim options. Available in raised or flat panel styles. Add 10% for stain grade basswood. Call for quote using red oak or mahogany.



Extra Rail (3 equal sections) - \$44 pair Rabbet & Bead for Overlap - \$55 pair 1/4 Arch / Small Curve Radius - \$190 pair Custom Wide Side Stiles - \$66 pair Custom Rail Size - \$66 per pair Inset or Surface Molding - \$85 per pair Priming & Painting options on page 6







INT-DE-RP **Decorative Inset Molding**



Inset Molding

Interior Non-Mortise Hinge Sets

Pricing below applies to all shutters on pages 2-5 Plantation Louvers*, Interior Raised Panels & Fixed Louvers

PRIME ONLY (price per pair)

Width	14"	18"	22"	26"	30"
40"	\$59	\$64	\$67	\$74	\$79
60"	\$72	\$79	\$87	\$94	\$101
80"	\$79	\$87	\$96	\$106	\$119
95"	\$91	\$99	\$106	\$119	\$131

White Primer

Height

Height

FULL PAINTING (p	price per pair)
------------------	----------------	---

Width	14"	18"	22"	26"	30"			
40"	\$193	\$208	\$215	\$237	\$252			
60"	\$230	\$252	\$274	\$297	\$319			
80"	\$252	\$274	\$304	\$334	\$371			
95"	\$289	\$311	\$334	\$371	\$408			

Our Full Painting Service Includes:

Priming, Sanding, Two Top Coats and Complimentary Touch Up Paint

Choose any national Brand, Color, & Sheen and we'll do the rest! (Waterbased Products Only)



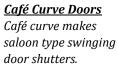
*Paint Grade Plantation Shutter Pricing on page 2 includes vacuum (pre-sanded) prime coat on shutters with normal specifications





Brooklyn Style Combo Louvers & Panels

Brownstones often have deep window pockets that include combination louver and panel shutters, with the outer panels folding into a "wall pocket" on each side of the window. 1 1/16th thick with 1 7/8" 2 1/2" or 3 1/2" louvers.





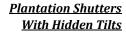


<u>Traditional Louvers & Panels</u> <u>in 3/4" Thick Hardwoods</u>

Traditional shutters
can be made with matching
frame profiles when using
both louver and panel
shutter types in one window.
Stained red oak shown.



Red Oak, Mahogany Panel/louver combos make excellent doors allowing ventilation for shelves pantries, cabinets, & more.



Side mounted tilt rods open the view through the louvers.
Shutters can be mounted with the tilts facing the room or facing the window to conceal more completely.







MLI - Traditional Louvers (priced per shutter)

Width ▶	6 - 7"	8"	10"	12"	14"	16"	18"
up to 36"	\$48	\$62	\$69	\$83	\$97	\$111	\$124
40"	\$54	\$69	\$77	\$92	\$108	\$123	\$138

SHUTTERS OVER 40" INCLUDE CENTER CROSS RAIL (2 LOUVER SECTIONS)

								,
	44"	\$59	\$76	\$85	\$101	\$118	\$135	\$152
neignt	48"	\$65	\$83	\$92	\$111	\$129	\$148	\$166
He	52"	\$70	\$90	\$100	\$120	\$140	\$160	\$180
	56"	\$75	\$97	\$108	\$129	\$151	\$172	\$194
	60"	\$81	\$104	\$115	\$138	\$161	\$184	\$207
	64"	\$86	\$111	\$123	\$148	\$172	\$197	\$221
	68"	\$91	\$118	\$131	\$157	\$183	\$209	\$235
	72"	\$97	\$124	\$138	\$166	\$194	\$221	\$249

ORDER ANY SIZE TO THE 1/16" - ROUND UP FOR PRICE PER SHUTTER



Beaded Stile Option













FINISHING OPTIONS (priced per shutter)

Moveable Louver Specs

	PAINTING							
	Width	6"-10"	>10"-18"					
	30"	\$81	\$93					
ht	40"	\$85	\$98					
Height	50"	\$103	\$119					
Η	60"	\$108	\$124					
	72"	\$117	\$134					

Choose any national brand	
color & sheen (latex)	

	PRIME ONLY				
"	6"-10"	>10"-18"			
	\$28	\$43			
	\$31	\$48			
	\$40	\$62			
	\$47	\$72			
	\$56	\$86			

White Primer (ready to sand)



Classic traditional louvers are used in colonials, victorians, arts & crafts homes, and are often bifolded. Hang upper/lower rows or just cover the lower section of a window for privacy.

Hardware Sets

Bifold Set - \$12 - Hangs 4 shutters
Shiny Brass, Antique Brass, Shiny Nickel,
White, Black, or Oil Rubbed Bronze
Includes 4 non-mortise hinges, 4 butt hinges,
all screws, and closure magnet.
Half Set - \$10 - Hangs 2 shutters
Tall Set - \$15 - Hangs 4 tall shutters
Regular Knob & Latch Kit - \$14
3/4" Mushroom Knobs - \$5 pair



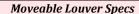
MLI - Traditional Louvers (priced per shutter)

Width ▶	6 - 7"	8"	10"	12"	14"	16"	18"
up to 36'	\$105	\$120	\$150	\$180	\$210	\$240	\$270
40"	\$117	\$133	\$167	\$200	\$233	\$267	\$300

SHUTTERS OVER 40" INCLUDE CENTER CROSS RAIL (2 LOUVER SECTIONS)

	SHUTTERS	OVER TO	INCLUD	L CENTER	i choss i	MIL (2 LC	OVERSE	CITONS
	44"	\$128	\$147	\$183	\$220	\$257	\$293	\$330
ght	48"	\$140	\$160	\$200	\$240	\$280	\$320	\$360
Height	52"	\$152	\$173	\$217	\$260	\$303	\$347	\$390
	56"	\$163	\$187	\$233	\$280	\$327	\$373	\$420
	60"	\$175	\$200	\$250	\$300	\$350	\$400	\$450
	64"	\$187	\$213	\$267	\$320	\$373	\$427	\$480
	68"	\$198	\$227	\$283	\$340	\$397	\$453	\$510
	72"	\$210	\$240	\$300	\$360	\$420	\$480	\$540
	-							

ORDER <u>ANY SIZE</u> TO THE 1/16" - ROUND UP FOR PRICE PER SHUTTER PRICES ARE FOR UNFINISHED RED OAK



Flat Side Stiles: 1 1/2" x 3/4"

Top Rail: 3 1/2"+/- wide

Center Rail - 3 1/2" +/- wide

Bottom Rail: 3 1/2"+/- wide

Louvers: 1 1/4" wide

Flat Stiles (no bead)

Rabbet & Bead - \$50 pair











Butt Hinges and Non-Mortise Hinges In Sets



Latch Bar & Knob Kit Finishes: Yellow Brass, Antique Brass, Black, Nickel, and Oil Rubbed Bronze



Hardware Sets

Bifold Set - \$12 - Hangs 4 shutters
Shiny Brass, Antique Brass, Shiny Nickel,
White, Black, or Oil Rubbed Bronze
Includes 4 non-mortise hinges, 4 butt hinges,
all screws, and closure magnet.
Half Set - \$10 - Hangs 2 shutters
Tall Set - \$15 - Hangs 4 tall shutters
Regular Knob & Latch Kit - \$14
3/4" Mushroom Knobs - \$5 pair
Shiny Brass Only

TYPE RPI & FPI (3/4" Thick) - Colonial Style Raised & Flat Panels









RPI - Colonial Raised Panels (priced per shutter)

Width ▶	6 - 7"	8"	10"	12"	14"	16"	18"
up to 28"	\$77	\$85	\$101	\$117	\$133	\$149	\$165
34"	\$97	\$105	\$121	\$137	\$153	\$169	\$185
40"	\$117	\$125	\$141	\$157	\$173	\$189	\$205

SHUTTERS OVER 40" INCLUDE CENTER CROSS RAIL (2 PANEL SECTIONS)

,[46"	\$137	\$145	\$161	\$177	\$193	\$209	\$225
	52"	\$157	\$165	\$181	\$197	\$213	\$229	\$245
	60"	\$184	\$192	\$207	\$223	\$239	\$255	\$271
ĺ	72"	\$223	\$231	\$247	\$263	\$279	\$295	\$311

ORDER ANY SIZE TO THE 1/16" - ROUND UP FOR PRICE PER SHUTTER



FINISHING OPTIONS (priced per shutter)

Colonial Panel Specs	
Stile Width: 1 5/8" - 2 1/2"	
Top Rail: 2 3/8"+/- wide	
Center Rail - 2 3/8" +/- wide	
Bottom Rail: 3 3/8"+/-wide	
Thickness: 3/4"	
Panel raised on both sides	
Rabbet & Bead - \$55 pair	
Extra Cross Rail - Add 15%	

	PA PA	AINTING
	Width	6" - 18"
	30"	\$77
Height	40"	\$81
	50"	\$98
	60"	\$103
	72"	\$111

Choose any national brand color & sheen (latex)

PRIME ONLY					
	Width	6" - 18"			
Height	30"	\$23			
	40"	\$24			
	50"	\$30			
	60"	\$31			
	72"	\$33			

White Primer



Classic colonial shutters add a touch of elegance and formality to a room. Available in flat panel (same pricing).

Hardware Sets

Bifold Set - \$12 - Hangs 4 shutters Shiny Brass, Antique Brass, Shiny Nickel, White, Black, or Oil Rubbed Bronze Includes 4 non-mortise hinges, 4 butt hinges, all screws, and closure magnet. Half Set - \$10 - Hangs 2 shutters Tall Set - \$15 - Hangs 4 tall shutters Regular Knob & Latch Kit - \$14 3/4" Mushroom Knobs - \$5 pair Shiny Brass Only



Thanks for letting us serve you! A few kind words from our customers...



Thank you very much!! Really appreciate your excellent customer service. Tim & Polly Kahne

I wanted to let know that the shutters arrived in perfect condition and are now installed and look beautiful - exactly what we wanted. Joan Fleming

What a nice job you and your people did with the shutters, an excellent job from taking the order to wrapping them for shipment. You finished faster than expected with no drop in quality, which I always respect greatly. Your company has moved to the top of my list for interior shutters. Mark Godfrey

Thanks so much for your response. Your e-mail was not only informative, but more complete than I could expect for this small inquiry of two shutters. Every time I have conducted business with your fine company I'm reminded that there are still people out there trying to do it the right way. It is obvious to me through my dealings with you that Shuttercraft is a company of dedicated individuals who truly care about the quality of their products and the importance of exemplary customer service. Thank you very much!

Brian Taber, Schrader and Company

Shuttercraft, Inc. 15 Orchard Park Rd Madison, CT 06443 Phone (203) 245-2608 Fax (203) 245-5969

www.shuttercraft.com all@shuttercraft.com Madison Showroom Hours Monday - Friday 9am - 5pm (except a few holidays)

Interior & Exterior Shutters
Traditional Styles in All Sizes
Full Painting Services
Mounting Hardware



Family Owned Since 1986 - Made In USA